

L-Series

Air/Fuel Ratio Control

Applications

The L-Series Air/Fuel (A/F) Ratio Control may be used with the LC-50 family of integrated throttles and mixers for engines between 5 and 100 kW (7 and 134 hp). The L-Series A/F Ratio Control provides precise air/fuel ratio control for engines using three-way catalytic converters to reduce exhaust emissions. The L-Series A/F with an LC-50 mixer with standard production (stoichiometric) fuel hole sizes will allow closed-loop stoichiometric operation with gaseous fuels from low-quality pipeline natural gas to HD-5 LPG (propane).

The A/F Ratio Control and standard LC-50 configurations for mixer sizes 25, 30, 36, 43, and 50 will accommodate the full range of fuel types and fuel qualities.



Description

This control is a microprocessor-based air/fuel ratio control for four-stroke, gaseous-fueled engines operating with a near-stoichiometric air/fuel ratio. It is designed to work in conjunction with a three-way catalytic converter to efficiently reduce exhaust emissions. By automatically maintaining an optimum air/fuel mixture, emissions compliance is achieved and catalyst life is maximized without operator supervision.

A catalyst that simultaneously eliminates hydrocarbons (HC), carbon monoxide (CO), and oxides of nitrogen (NO_x) is referred to as a "three-way" catalyst. The use of a three-way catalyst will reduce the emissions of a stoichiometric engine. However, for these reductions to be reliable and maximized, and to protect the catalyst element from premature aging or damage, a very precisely controlled air/fuel ratio is required.

The heated exhaust gas oxygen sensor (HEGO) will generate a voltage signal that is characteristic of this ideal stoichiometric window. The HEGO sensor operates as a reference-gas sensor, and compares the residual oxygen in the exhaust gas with the oxygen in the reference atmosphere (air circulating inside the sensor). The active sensor ceramic is heated by the internal heating element. Sensor heating reduces the influence of the exhaust gas temperature on the sensor-ceramic temperature and therefore the temperature-dependent sensor functions. The L-Series A/F Ratio Control monitors the system HEGO output and adjusts fuel flow for optimum emissions.

System features include:

- Pre-catalyst, closed-loop, exhaust oxygen feedback control
- Compatible with wide range of fuel qualities: 850 BTU/SCF (34.0 MJ/m³) to 2325 BTU/SCF (93 MJ/m³)
- "On-the-fly switchable" between two sets of control targets and position limits for bi-fuel operation
- Manually switchable to enable open-loop operation
- LED/Alarm driver to indicate diagnostic states
- Programmable diagnostics including minimum and maximum positions and O₂ sensor voltage
- Configurable fault and security settings
- 0–5 V output for shaft position indication
- Setpoint and open-loop position adjustment using Raise/Lower or Target 1/Target 2 commands
- Bias input with programmable curve for feed-forward position and alternate open-loop position setting

- Fully integrated control and trim valve
- Reduced wiring and installation time
- Compatible with natural gas or propane or both
- Does not use vacuum hoses
- Easy setup and tuning using PCbased service tool
- Tamper resistant
- Discrete output for fault indication
- Voltage output for position indication
- Configurable I/O

Technical Manual 26251

Flexible design.

More intelligent engine control.

Streamlines production process.

Specifications

12/24 volt system, 10 to 32 Vdc **Power Supply**

Reverse polarity protection, 32 W max **Power Consumption** Torque

Nominal: 0.34 N·m (0.25 lb-ft) at 25 °C

Maximum Transient (at 105 °C): 0.20 N·m (0.15 lb-ft) Minimum Continuous (at 105 °C): 0.14 N·m (0.10 lb-ft) Weight 12-pin Deutsch connector (DT06-12SA-P012)

(2.98 x 3.48 x 4.38 in.), excluding valve

425 g (15 oz), excluding valve

75.7 x 88.4 x 111.3 mm

Connector **HEGO Sensor** 1680-6005

Functions/Auxiliary Inputs

Function Options Position-based dynamics curve, catalyst perturbation logic, dual target setpoint/position selection, open-loop

Dimensions (WxHxL)

selection, Raise/Lower setpoint selection

Programmable with Windows GUI software (9927-1222) and harness (8923-1061) **Programming Port**

0-5 V position indication Discrete out for fault indication 5 aux inputs, configurable functions

Environment

-40 to +105 °C (-40 to +221 °F) Operating Temperature -40 to +125 °C (-40 to +257 °F) Storage Temperature

EN61000-6-2: Immunity for Industrial Environments **EMC** EN61000-6-4: Emissions for Industrial Environments

SAE J1113-21: Radiated Immunity (100 V/m) SAE J1113-11: Conducted Transient Immunity - Pulse 5b, Suppressed Load Dump (45 V)

US MIL-STD 810E, Method 507.3, Procedure III Humidity

Shock MS1-40G 11 ms sawtooth

Random: 0.3 G²/Hz, 10-2000 Hz (22.1 Grms) 3 h/axis

Sine: 5 G 2.5 mm peak-to-peak, 5-2000 Hz, 3 h/axis, 90 min dwells, 1 octave/min

Thermal Shock SAE J1455, Paragraph 4.1.3.2

Fluid Resistance IP56 per EN60529

Vibration

Compliance

Compliant with EMC Directive

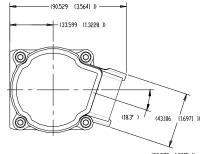
89/336/EEC

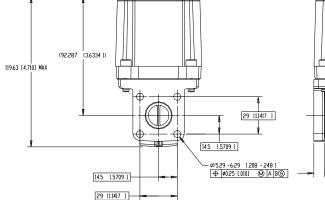
Other Compliant as a component with Machinery Directive 98/37/EC

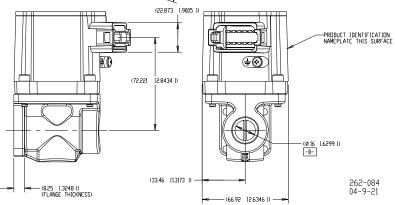
CSA Class I, Division 2, Groups

A, B, C, D T3C

These listings are limited only to those units bearing the CSA agency identification.







L-Series A/F Ratio Control Outline Drawing (16 mm)

(Do not use for construction)

(also available in 22 mm, 25 mm, 30 mm, 36 mm, 43 mm, and 50 mm sizes)



PO Box 1519, Fort Collins CO, USA 80522-1519 1000 East Drake Road, Fort Collins CO 80525

www.woodward.com

Distributors & Service

Woodward has an international network of distributors and service facilities. For your nearest representative, call the Fort Collins plant or see the Worldwide Directory on our website.

This document is distributed for informational purposes only. It is not to be construed as creating or becoming part of any Woodward contractual or warranty obligation unless expressly stated in a written sales contract.

Copyright © Woodward 2001-2009, All Rights Reserved

For more information contact: