

72-195 kW (96-261 bhp) at 1500-2300 rpm



# Superiority is the sum of all the details.

With a long maritime tradition and the sound basis of a leading engine manufacturer DEUTZ engines have an international reputation as reliable, durable and efficient propulsion units for work boats as well as commercial vessels and their auxiliary drives.

The requirements of the engines for the main and auxiliary drives of ships vary. But the key expectations are quite simple: Economy and availability are of the most important for every application.

In order to strengthen our customers' position in the maritime sector we have concentrated on the field of compact engines for marine propulsion and auxiliary drives. The 1013M series reflects the engine manufacturer know-how of DEUTZ in marine applications.

Technically mature and state-of-the-art in engine development, our engines offer the security and reliability in everyday use that our customers demand.

DEUTZ drives also set high standards where economy is concerned. Because in addition to state-of-the-art engine construction criteria and a practical design our drives also feature an exemplary cost/benefit ratio. Great economic values and excellent exhaust gas emissions for the benefit of the environment are all part of the DEUTZ standard.



## Features

Water-cooled, four-stroke, 4 and 6-cylinder in-line engines | water-cooled turbocharger and exhaust pipes | gear-driven power take-offs | modern high-pressure injection system with single injection pumps | charge air cooling by engine coolant in keel cooled configuartion or raw water cooled | compact dimensions | easily accessible maintenance and service points on one side of the engine

### Your benefits

- High operating economy due to low fuel and oil consumption.
- A compact design makes installations easy and saves installation costs.
- Intelligent concept with identical components saves costs for repairs and general overhauling.
- Low noise emissions eliminate complex attenuation.
- Classification by all leading classification societies.
- All 1013M engines comply with IMO directives. Engines with charge air cooler (MC/MCP) fulfil ZKR II, EU Stage II (2004/26/EC) and US-EPA Marine Tier 2.
- The particle emissions in the MC and MCP engine types fall below the limit value specified in the German ZKR II by 30 %.

## Engine description

**Type of cooling:**1) Two-circuit cooling as indirect cooling with mounted sea water heat exchanger, coolant circulation pump, compensation tank, thermostats and raw water pump

2) Keel cooling with coolant circulation pump and integrated thermostats

Crankcase: raised cast-iron crankcase; structure capable of supporting block construction, "wet" (exchangeable)

liners

Crankcase

**breather:** closed breather

Cylinder head: cast iron block head

Valve arrangement/control:

one inlet and outlet valve, actuated by tappets, push-rods and rocker arms, gear driven

camshaft drive

Piston: three-ring piston: two compression rings, one oil wiping ring

**Piston cooling:** by cooling oil by means of spray nozzles

Con rod: made of forged steel

**Crankshaft:** drop forged with integrated counterweights

Crankshaft and

big end bearing: tri metal plain bearing

Camshaft: steel camshaft

**Turbocharging:** water-cooled turbocharger, MC/MCP engines with charge air cooler

**Exhaust pipe:** water-cooled exhaust manifold

**Torsional vibration** 

damper: viscosity vibration damper

Lubricating oil

system:

pressure circulation lubrication with gear pump, lubricating oil cooler integrated in the engine, paper fine filters exchangeable cartridge in the main lubricating oil stream, duplex change over filter

optional

Injection pump/ controller: single injection pumps for every cylinder arranged in the crankcase with mechanical

engine governer

**Injection lines:** double walled injection lines for high pressure injection as an option

Fuel system: fuel supply pump integrated into the V-belt clamping roller, exchangeable cartridge for fuel filter,

duplex change over filter optional

**Generator:** three-phase current generator, 14 V or 28 V, 2-pole

**Starter:** electric starter, 12 V or 24 V, 2-pole

**Heater:** connection possibility for heater or hot water boiler to the engine cooling circuit

Range of variants: compressor, hydraulic pumps, flywheels 10"/111/2" standard, 14" optional, connection housing SAE 3

standard, SAE 2 and 1 optional, oil pans, cold start devices, air filters, engine feet, starters, generators

### Technical data

Engine type		BF4M1013M	BF4M1013MC	BF6M1013M	BF6M1013MC	BF6M1013MCP
Number of cylinders		4	4	6	6	6
Bore/stroke	mm   in	108/130   4.25/5.12	108/130   4.25/5.12	108/130   4.25/5.12	108/130   4.25/5.12	108/130   4.25/5.12
Capacity	I I cuin	4.76   290	4.76   290	7.15   436	7.15   436	7.15   436
Compression ratio		17.5	17.5	17.5	17.5	17.5

Powers for ship eng	ines	BF4M1013M	BF4M1013MC	BF6M1013M	BF6M1013MC	BF6M1013MCP
acc. to power group A at 1800 rpm	kW   bhp	_	_	_	_	141   189
at 1900 rpm	kW   bhp	72   96	89   119	108   145	130   174	145   194
at 2300 rpm	kW   bhp	81   109	102   137	123   165	148   198	166   222
acc. to power group B* at 1900 rpm	kW   bhp	83   111	103   138	126   169	153   205	169   226
at 2100 rpm	kW   bhp	_	_	_	_	182   243
at 2300 rpm	kW   bhp	95   127	118   158	130   174	174   233	195   261

Powers for on-board	units	BF4M1013M	BF4M1013MC	BF6M1013M	BF6M1013MC	BF6M1013MCP
at 1500 rpm - "G" ("N")*	kW   bhp	77 (81)   103 (109)	92 (97)   123 (130)	116 (122)   155   (163)	139 (146)   186 (196)	NA
at 1800 rpm - "G" ("N")*	kW   bhp	81 (85)   109 (114)	100 (105)   134 (141)	122 (128)   163 (172)	148 (155)   198 (208)	NA

<sup>\* &</sup>quot;B" and "N" powers are not classifiable

Blocked useful power for unlimited continuous operation, SCFN (ICFN\*\*) or MCFN according to Power group A:

ISO 3046-1. Utilisation > 70 %, operating time > 3,000 hours.

Blocked useful power for unlimited continuous operation, SCFN (ICFN\*\*) according to ISO 3046-1. Power group B:

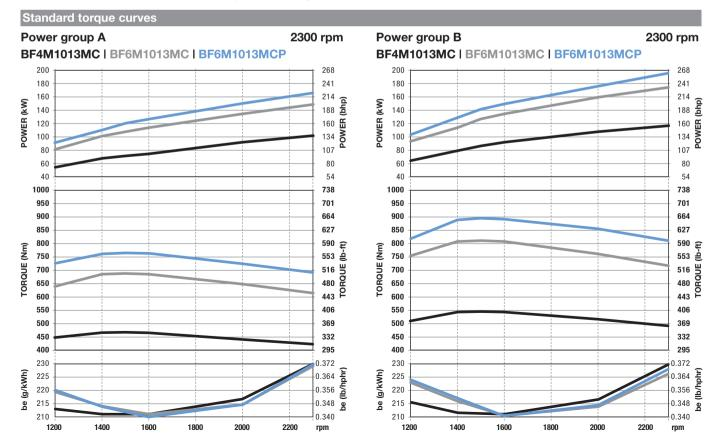
Utilisation < 70 %, operating time < 3,000 hours.

**Powers for** "G" continuous power, SCXN (ICXN\*\*) or MCXN according to ISO 3046-1. Overloadable by 10 % for on-board units:

1 hr. within 12 hour operation.

"N" continuous power, SCXN (ICXN\*\*) according to ISO 3046-1. Overloadable by 5 % for 1 hr. within 12 hr. operation. Perm. av. utilisation ≤ 80 %.

The data on this data sheet are for information purposes only and are not binding values. The data in the offer is decisive.

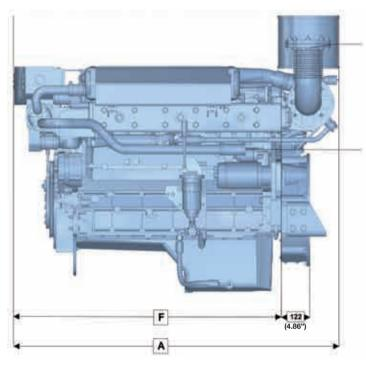


<sup>\*\*</sup> valid for engines without charge air cooler (standard reference conditions)

# Raw water cooling

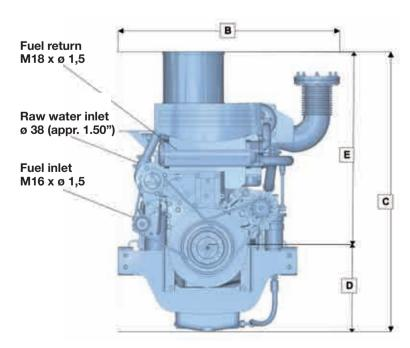
Dimensions		BF4M1013M	BF4M1013MC	BF6M1013M	BF6M1013MC	BF6M1013MCP
A	mm l in	1125   44.29	1125   44.29	1408   55.43	1408   55.43	1408   55.43
В	mm   in	666   26.22	666   26.22	850   33.46	850   33.46	850   33.46
C	mm   in	1185   46.65	1185   46.65	1197   47.13	1197   47.13	1197   47.13
D	mm l in	346   13.62	346   13.62	360   14.17	360   14.17	360   14.17
E	mm   in	839   33.03	839   33.03	837   32.95	837   32.95	837   32.95
F	mm l in	894   35.20	894   35.20	1158   45.59	1158   45.59	1158   45.59

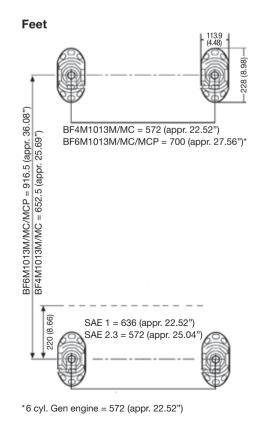
Weight		BF4M1013M	BF4M1013MC	BF6M1013M	BF6M1013MC	BF6M1013MCP
Weight dry						
incl. heat exchanger	kg   lbs	560   1235	580   1280	730   1610	760   1675	760   1675



Exhaust f	lange diam.	4-cyl.	6-cyl.	
inside	mm   in	77   3.03	115   4.52	
outside	mm   in	138   5.43	196   7.72	
holt holes	mm   in	4x ø 14   0.55	8x ø 14   0.55	

Raw water outlet ø 42 (appr. 1.65")

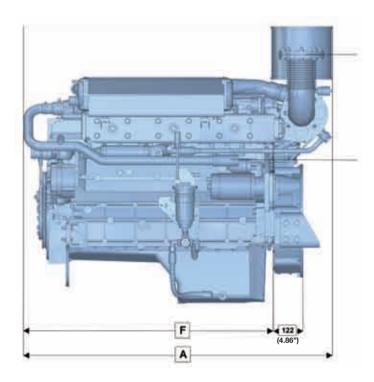




# Keel cooling

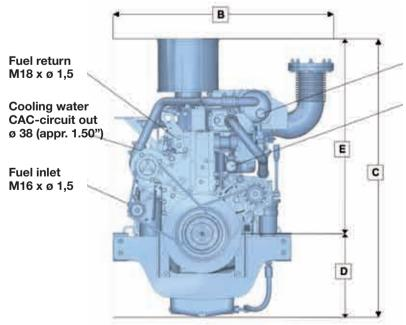
Dimensions		BF4M1013M	BF4M1013MC	BF6M1013M	BF6M1013MC	BF6M1013MCP
A	mm   in	1050   41.34	1050   41.34	1334   52.52	1334   52.52	1334   52.52
В	mm l in	666   26.22	666   26.22	850   33.46	850   33.46	850   33.46
С	mm l in	1185   46.65	1185   46.65	1197   47.13	1197   47.13	1197   47.13
D	mm   in	346   13.62	346   13.62	360   14.17	360   14.17	360   14.17
E	mm   in	839   33.03	839   33.03	837   32.95	837   32.95	837   32.95
F	mm l in	820   32.28	820   32.28	1084   42.68	1084   42.68	1084   42.68

Weight		BF4M1013M	BF4M1013MC	BF6M1013M	BF6M1013MC	BF6M1013MCP
Weight incl. keel cooling	kg   lbs	540   1190	560   1235	710   1565	740   1632	740   1632



Exhaust f	lange diam.	4-cyl.	6-cyl.
inside	mm   in	77   3.03	115   4.52
outside	mm   in	138   5.43	196   7.72
bolt holes	mm   in	4x ø 14   0.55	8x ø 14   0.55

Cooling water MC-circuit out ø 42 (appr. 1.65")



CAC Cooling water out ø 40 (appr. 1.57")

Cooling water MC-circuit in ø 42 (appr. 1.65")

# Good service is not a question but the answer.



Our customers demand highest product quality and a clearly predictable performance of our engines economically and ecologically. Everywhere in the world and under all conditions. We are well prepared for this because our service and after-sales departments have a broad, technically sound basis.

680 service partners in 130 countries serve our customers day and night supported by three Logistics Centres in which about 160,000 spare parts items ensure fast repair of the engine in all cases.

This guarantees optimum support of all DEUTZ engines throughout their lifecycle. Our intensively trained and highly motivated service personnel ensures competent consulting and fast assistance for all types of problems.

Individual service and maintenance contracts, quick delivery of spare parts and excellent training offers round off this convincing offer because at DEUTZ you buy more than just the engine.

Rely exclusively on original DEUTZ spare parts because they are specially designed and manufactured for DEUTZ engines as the original components upon delivery.

Our spare parts are tested and optimised continuously and have been designed for your special application in many cases and are not available in this form on the "grey" market by independent third party suppliers. Protect your warranty claims and the performance and life of your DEUTZ engine. Because your DEUTZ only stays a DEUTZ with original spare parts.

## DEUTZ worldwide:

#### www.deutz.com



#### **DEUTZ AG**

Ottostr. 1 51149 Cologne, Germany Phone: +49 (0) 221 822-0 Telefax: +49 (0) 221 822-5850 E-Mail: info@deutz.com www.deutz.com

#### **DEUTZ Corporation**

3883 Steve Reynolds Blvd. Norcross, GA 30093, USA Phone: +1 770 564 7100 Telefax: +1 770 564 7222 E-Mail: engines@deutzusa.com www.deutzusa.com

#### **DEUTZ AG Beijing Office**

207 CITIC Building
Jian Guo Men Wai Dajie,
100004 Beijing, P.R. China
Phone: +86 10 65 00 64 44
Telefax: +86 10 65 12 00 42
E-Mail: dbj@deutz.com.cn
www.deutz.com.cn

#### DEUTZ Asia-Pacific (Pte) Ltd.

11 Kian Teck Road 628768 Singapore Phone: +65 62 68 53 11 Telefax: +65 62 64 17 79 E-Mail: dap@deutz.com www.deutz.com

#### **DEUTZ Australia Pty. Ltd.**

41 Woodlands Drive 3195 Braeside Vic, Australia Phone: +61 3 9586 9600 Telefax: +61 3 9580 4090 E-Mail: deutzoz@deutz.com www.deutz.com

#### **Local Distributor**

## Motor-Services Hugo Stamp, Inc.

3190 SW 4th Avenue Ft. Lauderdale, FL 33315 Phone (954) 763-3660 Fax (954) 713-0435 Toll Free (800) 622-6747

> propulsion@mshs.com www.mshs.com

